


Accessories for the care industry







LED bedside lights for the care industry

The elegant CURA and CURA LE LED bedside lights have been optimised for adaptation to Malsch care beds in the medical environment. Installation via special receiving sleeves in the sleeping surface ensures that the light is securely attached to the care bed. A flexible gooseneck makes targeted positioning of the light cone possible for perfect lighting.

The CURA designer bedside light has an intuitively accessible cord switch within easy reach. The satinised lampshade gives off an atmospheric, glare-free warm light for a pleasant, cosy atmosphere and perfect reading comfort. The bedside light is supplied with power directly from the bed control – for less cable and an uncluttered floor.

The CURA LE model is operated using a layable cord switch. In addition to the different design of the light, the other main difference to the CURA bedside light is the cooler colour temperature of the lamp and the fact that it is powered from a power supply unit.



CURA bedside light

Part no. V80200300002

- Bedside light with gooseneck for fitting into the receiving sleeves at the head end
- Power supply via bed controller without additional wall plug
- Lamp head rotates by 240°
- Cable length approx. 40 cm
- Colour: White aluminium
- Lamp: 1 x LED module, approx. 5.2 W
- Colour temperature: approx. 3000 K
- Standards: EN 60598-2-25/A1 and EN 60598-1
- Option: Power supply via separate power supply unit



CURA LE bedside light

Part no. V80200500000

- Bedside light with gooseneck for fitting into the receiving sleeves at the head end
- Power supply via separate power supply unit
- Can be rotated 360°
- Cord switch with hook
- Cable length approx. 150 cm
- Colour: White aluminium
- Lamp: 8 white LEDs
- Colour temperature: 5000 K
- Standards: EN 60598-1 and EN 60598-2-25



Lifting pole and IV drip stand

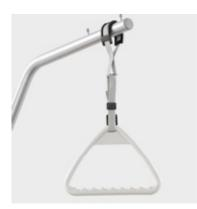


Lifting pole RAL 9006 Part no. E71600101000

Lifting pole RAL 9006 incl. standard grab handle Part no. V5010000001

Lifting pole RAL 9006 incl. grab handle with automatic retraction Part no. V5020000001

Grab handle with automatic retraction Part no. E21700102000



Standard grab handle Part no. E21700101000



Lifting pole with IV drip holder RAL 9006 (silver) Part no. V50200000007



IV drip bracket for lifting pole Chrome plated Part no. V81110000001



IV drip stand, curved Stainless steel Part no. V8030000002



IV drip stand, straight Plastic Part no. V8030000001



IV drip stand, straight Stainless steel Part no. V8030000000

Handheld controller holders



Handheld controller hook for HC-146/147 for suspending from side rail, plastic Part no. E22400102000



Handheld controller hook for HB 400 for suspending from side rail, plastic Part no. E22400103000



Handheld controller holder for HB 400, Plastic Part no. PMF8190000008

Bed transport trolley


The Malsch bed transport trolley is used in locations where the bed is wider than the door openings, such as in old buildings with narrow door frames, in lifts or in narrow stairwells.

The bed can be securely tilted in just a few steps using the bed transport trolley. In order to do this, the trolley is slid flat beneath the bed and secured to the sub-frame using screw clamps. The trolley with bed can then be lifted up with little use of force with the brake applied.

The bed transport trolley can also provide easier access for carrying out service work on components which are difficult to access.



Bed transport trolley Bed width of 90 cm to 100 cm: Part no. V00600102000 Bed width of 110 cm to 120 cm: Part no. V00600103000 Bed width of 120 cm to 140 cm: Part no. V00600102001



Side rail and upholstered side rail cover



Full-length side rails, 3-piece Part no. E6050010



Side rail height extension Part no. V701001 **Upholstered side rail cover** for two-part full-length side rails (per side) 195×60 cm Part no. V80101000000

for three-part full-length side rails (per side) 195×87cm Part no. V80100000001



Upholstered side rail cover for split side rails (1 piece) 83×28 cm Part no. V80101000014



Bed padding

Upholstery for head/foot boards (for 90 cm sleeping surface) Part no. V80100000100 (1 piece)

Upholstery for side Part no. V80100000200 (1 piece)



Wall bumper

Optionally available wall bumpers effectively prevent damage to walls and door frames, protect the care bed and can protect residents from injuries during transport.

Wall bumper, telescopic



Wall bumper, universal 1 Telescopic for IMPULSE edt. 400, 400 ZB, 420 and AURA

Part no. V80100420015 $1 \times$ head side, $2 \times$ lengthways



Wall bumper, universal 2 Telescopic for IMPULSE edt. 400 LR

Part no. V80100420020 1 × head side, 2 × lengthways

Wall bumper, rigid



Wall bumper, universal 3, rigid for IMPULSE edt. 400, 400 ZB, 420 and AURA

Part no. V80100420021 1 x head side, 2 x lengthways

Part no. V80100420022 $1 \times$ head side, wall clearance 7 cm



Wall bumper, universal 4, rigid for IMPULSE edt. 400 LR

Part no. V80100420023 $1 \times$ head side, $2 \times$ lengthways

Part no. V80100420024 1 x head side

Other accessories



Mattress insert for integrated bed extension Part no. V81500006000 (IMPULSE Edt. 400/400 LR and AURA)

Part no. V81500007000 (IMPULSE Edt. 420/420LR)



Mattress wedge without insert board for integrated bed extension

Please specify mattress size when making enquiries.



Urine bottle holder including bottle Part no. V81100002000



Sleeping surface extension for AYLEEN^{*} and IMPULSE care beds with full-length side rails Part no. V81501001500



Bed tray for full-length side rails Part no. V90100100500



Under bed lighting Part no. V80200400003 for 19 mm side panel

Part no. V80200400001*** for 8 mm side panel

Set consisting of:

- Sleeping surface insert
- 4 side rail bars 220 cm
- 2 side panels 220 cm**

Malsch GmbH Rohbergstr. 9 | D-36208 Wildeck, Germany Tel.: +49 (0) 6626 915 100 Fax: +49 (0) 6626 915 116 E-mail: info@bettenmalsch.de

